INTERNATIONAL COMMISSION FOR Serial No. 2838 (D.c.9)



THE NORTHWEST ATLANTIC FISHERIES ICNAF Res. Doc. 72/112

ANNUAL MEETING - JUNE 1972

USA-USSR Cooperative Fishery Research in 1971

by

B. L. Griswold National Marine Fisheries Service Woods Hole, Massachusetts, U.S.A.

and

V. Efanov AtlantNIRO Kaliningrad, U.S.S.R.

Introduction

The 1971 USA-USSR cooperative fishery research program was the fifth in the series begun in 1967. The primary objective was to continue development of groundfish survey techniques to provide more accurate abundance indices for groundfish. A standard survey was conducted from Cape Hatteras to the Laurentian Channel, employing the U.S. research stern trawler, Albatross IV from Woods Hole, and the Soviet scouting vessel Blesk, a side trawler, from Kaliningrad.

In addition to the standard groundfish survey, the 1971 operations included an extensive trawl comparison experiment involving both vessels. There was also a joint cruise involving not only the USSR and USA, but Canada, France, and West Germany as well, which was aimed at assessing larval herring abundance and distribution on and around Georges Bank. (See report of the Larval Herring Workshop, Doc. 72/?).

In this document we present a brief summary of the 1971 joint USA-USSR groundfish survey operations and fishing power comparison experiments. Included are further observations of relative fishing power of the vessel-gear combinations used

for surveys, as well as stratified mean catch per tow figures for a few selected species in various survey areas.

Part I - Gear Trials

Methods and Operations

Gear trials in 1971 consisted of measuring trawl wingspread and headrope height by the method and experimental design described by Griswold et. al. (1971). Nets included in the tests were: (1) Standard Yankee 36 with and without ground cables (20 fm). (2) Modified Yankee 36 utilizing 10 fm bridles, 20 fm ground cables, and an 80 mesh extension piece which was 42 meshes around (114 mm stretch measure) forward of the cod end. The remainder of the net conformed to Standard Yankee 36 specifications. (3) Atlantic Western Models II and IV. (4) Soviet 27.1.

Specifications for all nets were as given by Griswold et. al. (1971) with the following exception. The Soviet 27.1 net used in the 1971 joint work was constructed of polyethylene netting rather than kapron (nylon). There were 35 headrope floats rather than 42, and the oval doors were hollow and filled with water when immersed. Each door weighed 260 kg in air and had a surface area of 3.0 m². These light hollow doors were used with all nets tested on Blesk. The solid oval doors used with the 27.1 in 1970 had the same area but weighed 670 kg. A diagram of the 27.1 used in 1971 is given in Figure 1.

Ground cables and door size were variables in rigging which were tested for the various nets as follows:

		Blesk	<u>A11</u>	patross IV
	Doors	Ground Cables	Doors	Ground Cables
Std. 36	260 kg	none	545 kg	none
Modified 36	2 60 kg	20 fm	5 4 5 kg 635 kg	20 fm
27.1	260 kg	20 m	-	-
Atlantic Western II	-	-	545 kg 635 kg	10 fm
Atlantic Western IV	-	-	545 kg	10 fm 20 fm

Operational parameters which were controlled in the tests included scope (ratio of wire out to depth) and towing speed. Scopes used were 3:1, 4:1, and 5:1. Speeds were 3.0, 3.5, 4.0, and 4.5 knots. Speed logs aboard both vessels were checked periodically by chip log. An experiment on an individual net was considered complete when the net had been towed with, against, and across the tidal current in every combination of speed, scope, and rigging. By averaging the readings with respect to current, its effect on trawl opening was minimized.

The cod end was tied on all tows but catches were minimal and would not have affected the trawl performance.

The Standard 36, Modified 36, and Atlantic Western Models II and IV were tested aboard Albatross IV from 31 August to 4 September 1971. The Atlantic Western nets were used because previous attempts to measure them had been unsuccessful. The Soviet 27.1 trawl was not measured aboard Albatross IV because the Blesk had not yet arrived in Woods Hole and the net was not available. The Blesk reached Woods Hole on 6 September and measurement of the Standard 36, Modified 36, and Soviet 27.1 trawl were made aboard this vessel from 8-11 September.

Results

Some important aspects of the results of these tests include the following:

- (1) The average wingspread of the Soviet 27.1 trawl was 11.9 meters (37.2 ft.) and the average headrope height 4.0 meters (13.0 ft.) when totaled over all experiments. This represents reductions of 2.9 and 0.5 meters, respectively, compared to 1970 measurements (Griswold et. al., 1971). This was not unexpected when the difference in material, structure, and doors used in the two years is considered.
- (2) All nets tested on <u>Blesk</u> did not tend bottom well at3:1 scope at speeds greater than 3.0 knots.
- (3) The Standard and Modified 36 nets had less wingspread when towed from <u>Blesk</u> than when towed from <u>Albatross IV</u>, presumable because of the lighter doors on <u>Blesk</u>. Trawl measurements obtained in the tests are given in Tables 1 and 2.
- (4) The principal criterion for evaluating trawl performance in the past has been the ratio of wingspread to headrope length, with an optimum ratio being about 50-60 percent (Griswold, et. al., 1971). This ratio is acceptable for most all nets tested in 1971, when summed over speed at each scope (Table 3). Speed seemed to have minimal effect on the mouth opening within any one scope. Wingspread was a little narrow for the 27.1 net at 3:1 scope, but improved when scopes increased to 5:1, the scope used by the Soviets on all but the deepest survey stations. On Albatross IV the 545 kg doors seemed to give slightly better ratios for the Modified 36 and Atlantic Western II than the 635 kg doors. The Atlantic Western IV was tested with 10 and 20 fathom ground cables. The longer ground cables reduced the wingspread and provided the most acceptable wingspread-headrope length ratios.

Part II - Fishing Power Comparisons

Methods and Operations

On 14 September, Albatross IV and Blesk commenced a 10-day experiment designed to compare fishing power of Albatross IV using the Standard Yankee 36 (both with and without ground cables) and the Modified 36, in relation to Blesk using the Soviet 27.1 trawl. The experiment took place in one block, 10 miles on a side and 25-30 fm deep, centered at 40° 50' N, 70° 20' W.

The experiment was designed so that both vessels fished 10 pre-selected stations per 24 hour period, 5 during daylight and 5 during darkness with no fishing during dawn or dusk.

The stations were randomly pre-selected within the 100-square-mile block by dividing the block into 100 one mile square areas, each being assigned a number from 1 to 100. Then for each 24 hour period, 10 of these 1 mile square areas were assigned by using a table of random numbers, the stations being at the center of the areas and direction of tow toward the next station in the sequence. Both vessels fished at 3.5 knots with a scope identical to that used in 25-30 fm for regular survey operations (3:1 for Albatross IV and 5:1 for Blesk).

<u>Results</u>

Results of a preliminary analysis of catch in weight for the three comparisons are given in Table 4. In terms of total weight, catches of the three U.S. nets caught from 27 to 43 percent of the catch with the 27.1 net. The Standard Yankee 36 with ground cables had the best fishing power among the U.S. nets when compared with the Soviet net.

This net also had the best fishing power among the U.S. nets, when compared to the Soviet 27.1, for most individual species.

One exception was yellowtail which was much better represented in the catch of the Standard 36 without ground cables. This inconsistency in the data cannot be explained at present, but behavioral response to the trawl by this species may be involved. The ratio of the catch of the Standard 36 net with ground cables to the catch of the Soviet net was better than other USA-USSR net ratios for all other species, especially those which tend to be distributed up in the water column. This indicates ground cables may be quite important in sampling pelagic fish.

The Modified 36 ranked second in fishing power for total catch among the U.S.A. nets compared to the 27.1. However, over 60 percent of the total catch of this U.S.A. net was spiny dogfish and about 75 percent of the dogfish were taken on three tows. The Modified 36 had relatively poor fishing power for certain important species such as silver hake, butterfish, and round herring. It was noted at sea that very few small fish were being captured with this net and that a large proportion of the bigger fish were gilled in the meshes of the extension piece. This may have been caused by back-pressure from the small mesh cod end which forced water to flow out the meshes of the extension piece, also explaining the absence of small fish. With this unsatisfactory performance, the experiment with the Modified 36 was terminated at sea after 17 tows of each vessel.

The Standard Yankee 36 caught about 1/4 the total weight of fish that the Soviet 27.1 caught. This is somewhat less than the ratio found in 1967 when a similar experiment was

performed in the same general area (Hennemuth, 1968). In that year, the Yankee 36 caught about 40 percent of the 27.1 catch. Similarly, this 1971 net ratio is reduced for most species and species groups compared to 1967 (Table 5). It may be that after final statistical analysis using log transformations for the 1971 data, these differences will not be significant. However, preliminary indication is that real differences between years do exist, at least for some species or species groups.

The explanation for the relative improvement of the catch in the 27.1 over the Yankee 36 in 1971 may be the difference in construction of the 27.1. The 1971 polyethylene trawl was a higher rise trawl that the kapron trawl used in 1967. This may allow increased catches of pelagic and semi-pelagic species. The effect of the reduced wingspread of the 1971 trawl on the catch of groundfish may be minimized by the herding effect of the ground cables. The largest discrepancies in the net ratios for the two years were in the pelagic and semi-pelagic groups (i.e., silver hake, butterfish, and spiny dogfish). Differences in the ratios for comparable groundfish species in the two years were minimal (Table 5).

The two pair tows, one with the wind and one against, indicated practically no difference in speed of the two ships while towing. It is assumed the vessels covered equal distances for their half-hour 3.5 knot tows during the experiment. The total catch for the Albatross IV and Blesk for these two pair hauls was 590 and 2,766 pounds, respectively, giving a ratio of .21.

Part III - Joint Groundfish Survey

Methods and Operations

The Scotian Shelf encompassing the strata set, 31-32; 51-56; 60-70, described by Grosslein and Sauskan (1970) was surveyed by Blesk from 9-30 August before proceeding to Woods Hole.

Blesk made 108 stations on the Scotian Shelf. After the fishing power comparisons, Albatross IV and Blesk surveyed the area from Cape Hatteras to Georges Bank concurrently from 29

September to 26 October. Blesk made 160 stations in this area and Albatross IV 199 stations. Albatross IV then completed her survey of the Gulf of Maine and Scotian Shelf after Blesk had departed from Woods Hole on 28 October.

Station allocation, sampling techniques, and cooperation between scientific groups were identical to previous years (Grosslein, 1968; Grosslein and Sauskan, 1970; Lux, et. al., 1969).

Results

The USSR catch per haul for all species combined increased dramatically in 1971 compared to 1970 in both southern New England and Georges Bank surveys, whereas the standard USA gear showed a continued downward trend which is consistent with our knowledge of recruitment and removal (Figures 2, 3). This indicates a substantial increase in relative fishing power of the Soviet gear in 1971. The largest increases in relative fishing power of the USSR gear were for red and silver hake and the miscellaneous category (primarily round herring and butterfish) in both areas. There was also a moderate increase in flounder and skate catch per haul in southern New England and flounder catch per haul on Georges Bank. In contrast,

USA catch per haul figures indicate a decrease in flounder relative abundance while the hakes and miscellaneous species remained about the same in both areas; on Georges Bank, catch per haul of cod remained steady but haddock continued to decline despite the appearance of the 1971 year class in the catch (see Doc. 72/21).

The relative fishing power of the Soviet 27.1 compared to the USA gear during the 1971 survey (Table 6) corresponded in a general way to the results of the fishing power experiment described in Part II of this document. The relative fishing power of the Soviet gear as compared to the Yankee 36 was much greater for pelagics and semi-pelagics than for groundfish, and the range of fishing power differentials for the different groups corresponds with those found in the experiment.

These data clearly show that the fishing power of the Soviet 27.1 trawl used in 1971 was considerably greater than those used in previous joint surveys, especially for pelagic and semi-pelagic species. The known factors which were different include the lighter hollow doors, the polyethylene twine, and the resultant 1.5 meter increase in headrope height. It is possible there is a critical distance from the bottom which must be reached in order to greatly increase the catch of pelagic species, however, it is doubtful that an increase in headrope height of 1.5 meters is enough to solely account for the increased catch. The possibility exists that the changes in the net have been accompanied by changes in the behavioral response of the fish to the net making them more available. In any case, the observed change in fishing power suggests the need for further gear testing and evaluation before decisions are made concerning a standard ICNAF survey

The original objective of the USSR-USA joint surveys was to establish a time series with the large 27.1 net against the smaller Yankee 36. Analysis of this time series would allow an evaluation of the Yankee 36 as a sampling tool to measure relative changes in stock size, given its desirable features of durability and relatively small catches. An effective analysis of this question has not been possible due to the year to year changes in fishing power of the Soviet trawls.

Table 1. -- Mean headrope and wingspread of trawls measured aboard Blesk in 1971 for various combinations

of scope and speed.

-"													
	Scope		3:1	1			4	4:1	}		5:1	-	{
Net	Speed	3.0	3.5	4.0	4.5	3,0	3.5	4.0	4.5	3.0	3,5	4.0	4.5
27.1	뙶	13.5 35.8	Net:	Off	Bottom "	12.5	13.7 38.2	14.7 37.2	15.5 37.0	9.5	11.1	12.2 43.0	13.3 41.3
Std. 36	뙶	9.0 31.0	Net "	off]	Bottom "	7.8	7.4	7.4 Off 34.7 Bottom	Off Bottom	7.7 35.4	7.4 36.1	7.5	Off Bottom
Mod. 36	뙶	10.7 31.3	32.8	Net Bottom	Off Bottom	9.0 34.0	8.5	7.7	Off Bottom	9.2 34.3	8,2 35,3	7.6	7.3
					•								

Table 2. -- Mean headrope and wingspread of trawls measured aboard Albatross IV in 1971 for various combinations

of scope and speed,

	Scope		3:1	1			4:1				5:1	:1	
Net	Speed	3.0	3.5	4.0	4.5	3.0	3.5	4.0	4.5	3.0	3.5	4.0	4.5
Std. 36	H S	8.7 36.3	8.6 34.3	8.1	7.5 36.5	8.0 37.3	8,5 35,8	8.9 35.3	8.7 37.0	8,7 36,1	8.4 37.4	8,5 38,0	8.8
Mod, 36 Small Doors	됬	8.0 34.0	8.8 31.9	9.2	8°6	7.4 36.5	8,0 35,5	9.4 33.0	8.9 35.3	8.1 38.0	8.1 37.0	8.6 37.2	8.6 38.3
Large Doors	HR SS	8,5 35,0	9.2	9.5 33.9	37.2	35.2	8,8 35,0	9.3	8.6 38.0	7.6	7.7	8.0	8°8
Atl. West. II Large Doors	H S	11.5 38.0	12.7 36.8	Off "	Bottom "	11.6 40.0	12.0 37.0	Off "	Bottom "	10.8	11.2	12.0 39.5	12.2
Small Doors	뜂종	10.2 35.7	11.7	11.4 34.0	11.2 35.8	9.3	10.2	10.8 37.7	11.0 38.0	9,4	10.7 38.3	11,2 39,5	10.6 39.0
Atl. West IV 10 fm ground cable	HR WS	9.5	9.8 31.3	9.8 33.3	9.7 35.0	9.3 34.8	10.0 33.8	off.	Bottom "	9.3 35.8	9.2	9.7	Off Bottom
20 fm ground cable	H SW	8.8 32.1	9.7	10.2 29.8	9.6 30.3	8.7 33.6	92.5	9.6	9.7	33.5 33.5	3.4.2	9.0	9.6 34.8

Table 3. -- Wingspread to headrope length ratios calculated for nets tested in the 1971 USA-USSR joint gear trials.

	BL	<u>esk</u>	
	3:1	4:1	5:1
Yankee	50	56	60
27.1	40	43	49
Mod. 36	53	58	60
	·		
	ALBA:	rross iv	
Yankee (Mod)			
Small Doors	54	58	63
Large Doors	59	60	64
Std. 36	58	60	63
AW II			
Large Doors	61	64	65
Small Doors	5 7	61	64
AW IV			
10 fm ground cable	62	63	67
20 fm ground cable	57	60	62

	<u>j</u> m	Total Catch	Silver Hake	Butter- fish	Spiny Dogfish	Blackback Flounder	Yellow- tail	Round	A11 Skates
· ·	Standard Yankee 36	7,318	277	191	1,015	291	648	2,453	201
В	Soviet 27.1	27,064	5,424	845	3,484	069	1,362	6,313	2,576
	A/B	.27	.05	.23	.29	.42	84.	.39	.08
ပံ	Standard Yankee 36 with ground cable	14,958	975	643	4,754	305	344	4,966	790
ο.	Soviet 27.1	34,768	4,233	1,200	9,118	704	1,490	7,539	6,113
	c/o	.43	.23	.54	.52	.43	.23	99.	.13
in •	Modified Yankee 36	3,996	45	23	2,550	144	216	9	318
	Soviet 27.1	10,777	1,377	167	1,160	317	1,144	2,758	1,709
	E/F	.37	.03	.14	2.20	.45	.19	.002	,19

Table 5. -- Ratio of catch (pounds) of Yankee 36 to

Soviet 27.1 for selected species in the

1967 and 1971 experiments.

	1967*	1971
Total	.40	.27
Silver Hake	.18	.05
Spiny Dogfish	.53	.29
Butterfish	.41	,23
Flounder	.40	.46
Skates	.10	.08
Red Hake	.20	.21

^{*}Based on log retransformations.

Table 6. -- Stratified mean catch per haul of selected species and species group (lbs.) for 1971 joint USA-USSR groundfish survey for Southern New England (Strata 1-12) and Georges Bank (Strata 13-25).

	Sout	hern Ne	w England	<u> </u>	eorges	Bank
	USSR	USA	USA/USSR	USSR	USA	USA/USSR
Skates	68.71	14.57	.21	51.99	19.56	. 38
Flounder	64.42	21.76	.43	35.41	14.44	.40
Cod	-	-	-	21,43	13.38	.62
Haddock	-	-	-	10.17	8.05	.79
Red Hake	80.08	7.44	.09	32.72	4.09	.12
Silver Hake	86,08	10.14	.12	19.57	2.75	.14
All other exclusive of invertebrates and dogfish	151.73	30.53	.20	58,05	27.37	.47

LITERATURE CITED

- Griswold, B. L., Y. Kurlyandsky, and P. Twohig. 1971. Performance of trawls used in joint USA-USSR groundfish studies. ICNAF Res. Doc. 71/117.
- Grosslein, M. D. 1968. Results of the joint USA-USSR groundfish studies. Part II. Groundfish survey from Cape Hatteras to Cape Cod. ICNAF Res. Doc. 68/87.
- Grosslein, M. D., and V. I. Sauskan. 1970. USA-USSR cooperative groundfish survey, Fall, 1969. ICNAF Res. Doc. 70/80.
- Hennemuth, R. C. 1968. Results of the joint USA-USSR groundfish studies. Part I. Comparative fishing experiments. ICNAF Res. Doc. 68/86.
- Lux, F. E., V. A. Richter, and M. D. Grosslein. 1969. USA-USSR otter trawl survey, Fall, 1968. ICNAF Res. Doc. 69/75.

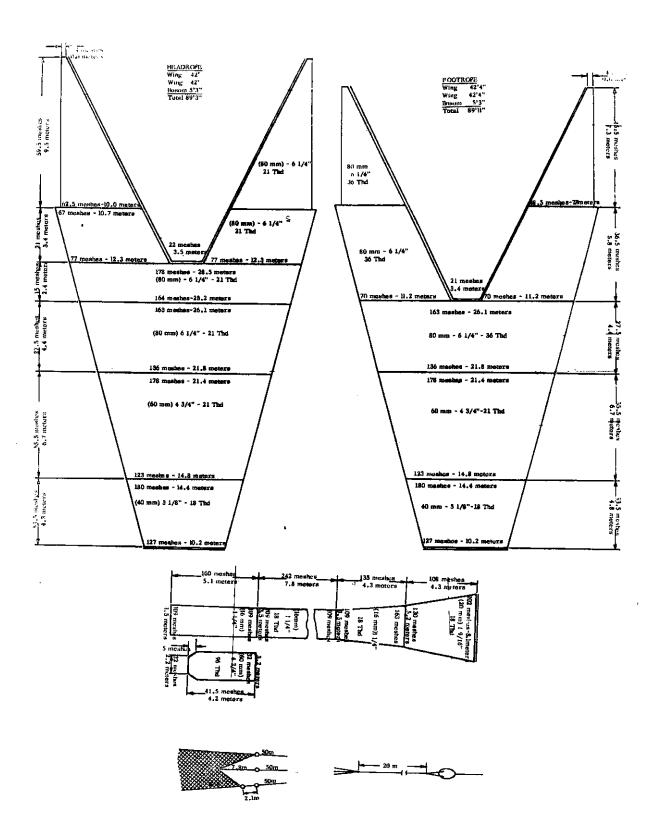


Figure 1. Diagram of the Soviet 27.1 meter net used in the 1971 USA-USSR joint groundfish survey work.

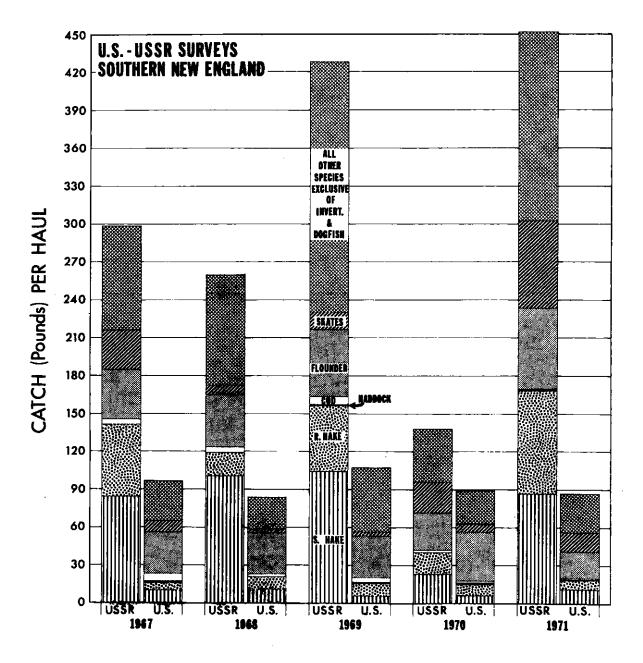


Figure 2. Stratified mean catch per tow during the autumn Soviet and USA groundfish surveys, 1967-1971, for Southern New England.

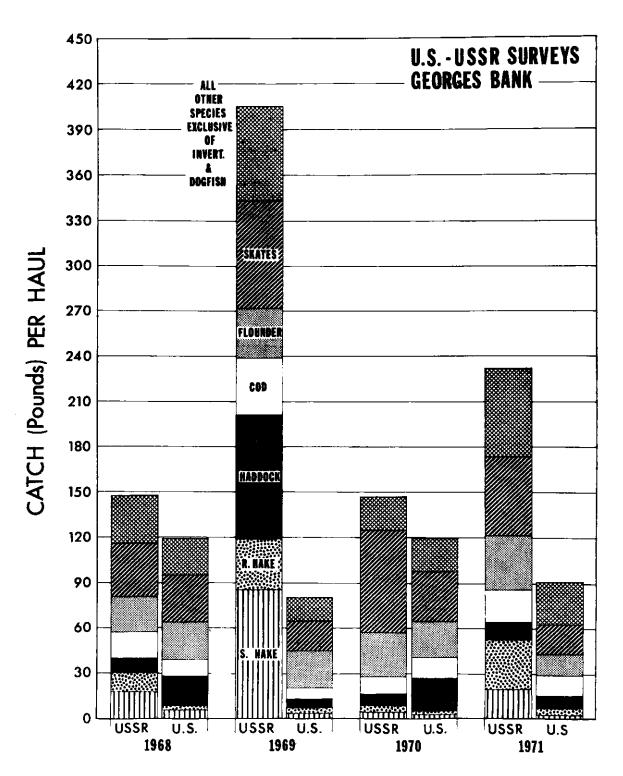


Figure 3. Stratified mean catch per tow during the autumn Soviet and USA groundfish surveys, 1968-1971, for Georges Bank.